

# Adobe: Delivering creative lessons around personal development with Adobe Creative Cloud Express



### **Activities**

The following activities are ideas for creative lessons using Adobe Express. Each activity can be created as either a Graphic, Video or Website. The following are some example projects to get you started...

01. Create a reflection graphic about your own beliefs (religious or otherwise) and perspective on life.

02. Create a graphic (Infographic) recognising the difference between right and wrong

03. Create a graphic (poster) promoting British values

04. Create a Video discussing the cultural influences that have shaped your heritage.

05. Create a Website demonstrating your knowledge of Britain's democratic parliamentary system.

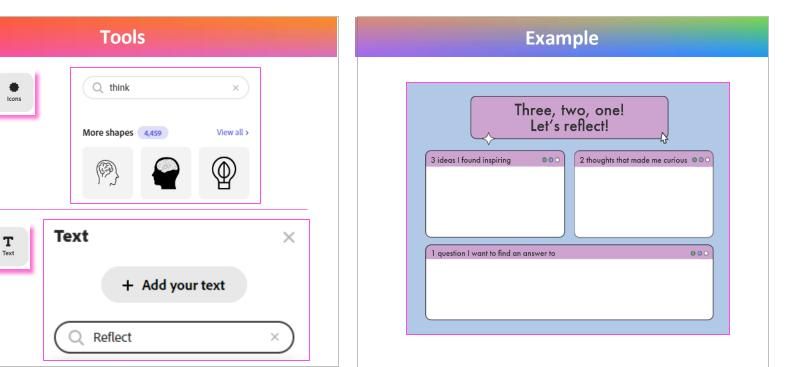


Icons

Text

## Ability for student to be reflective about their own beliefs (religious or otherwise) and perspective on life

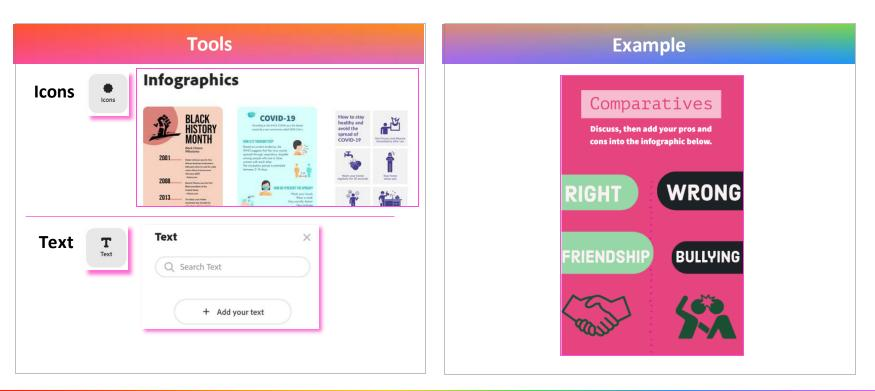
**1. Graphic Design** 





### 2. Infographic

Ability to recognise the difference between right and wrong and to readily apply this understanding in student's own lives, recognise legal boundaries and, in so doing, respect the civil and criminal law of England.



Adobe Creative Cloud Express

Adobe

#### 3. Poster

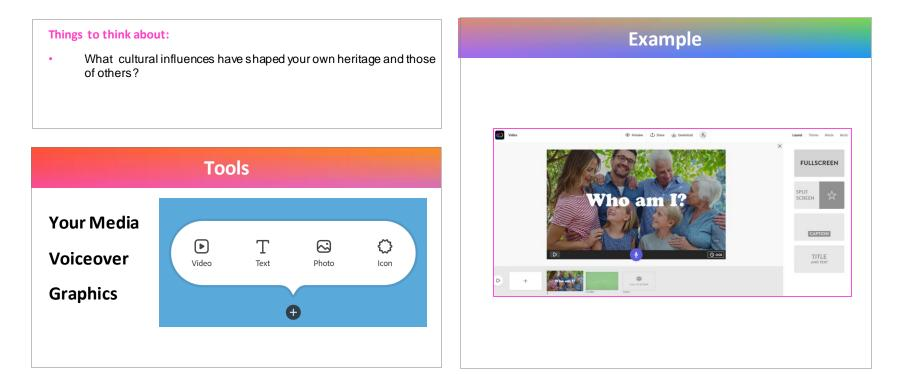


Acceptance and engagement with the fundamental British values of democracy, the rule of law, individual liberty and mutual respect and tolerance of those with different faiths and beliefs.

	Tools	Example
Icons Icons	Q British   More shapes 1.097   View all >	<section-header></section-header>
Text Text	Text × Q Search Text + Add your text	

#### 4. Video

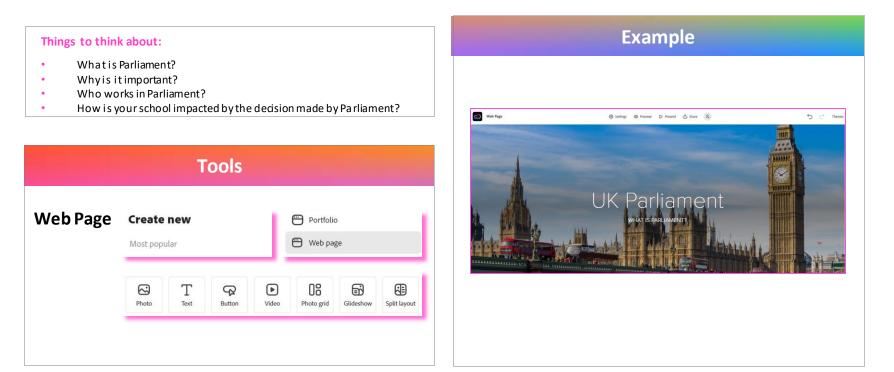
Create a video that explores and celebrates your identity.



Adobe

#### 5. Design A Website

Showcase your knowledge of Britain's democratic parliamentary system and its central role in shaping our history and values, and in continuing to develop Britain.



Adobe Creative Cloud Express

Adobe

Adobe Creative Cloud Express for Education

# Thank you!



